

Academic Collocation List

This Worksheet is for use with the The Academic Collocation List (ACL) video, available on YouTube and Youku.

<u>Video name:</u>	The Academic Collocation List (ACL)
<u>Link to video:</u>	<u>https://www.youtube.com/watch?v=2r-eoymlUgw</u>
<u>Alternate link:</u>	<u>https://v.youku.com/v_show/id_XNDcxMjU4NDI5Ng==.html</u>

Contents

CONTENTS PAGE	
WORKSHEET	1
Task 1: Before watching	1
TASK 2: WHAT ARE COLLOCATIONS	1
TASK 3: TYPES OF COLLOCATION	2
TASK 4: STUDYING COLLOCATIONS	2
TASK 5: USING ACL TOOLS	3
ANSWERS	4
TEACHER'S NOTES	7



Worksheet

<u>Video name:</u>	The Academic Collocation List (ACL)
<u>Link to video:</u>	https://www.youtube.com/watch?v=2r-eoymIUgw
Alternate link:	https://v.youku.com/v_show/id_XNDcxMjU4NDI5Ng==.html

Further reading/useful links

Information on the ACL, with a complete list by headword. A complete list, sorted by type. Information on ACL from Pearson (full list in PDF and Excel format). A highlighter for the ACL. An infographic for the ACL. AWL Word Finder

https://www.eapfoundation.com/vocab/academic/acl/

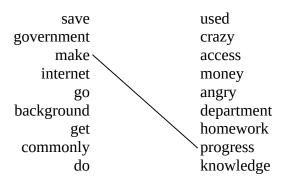
https://www.eapfoundation.com/vocab/academic/acl/type/ https://pearsonpte.com/organizations/researchers/academic-collocation-list/

https://www.eapfoundation.com/vocab/academic/acl/highlighter/ https://www.eapfoundation.com/infographics/vocab/acl/ https://www.eapfoundation.com/vocab/academic/finder/

Task 1: Before watching

Answer the following questions *before* watching the video.

- i) What is a *collocation*? Write a short definition. Use a dictionary if you need to.
- ii) Match the words on the left with those on the right to form collocations. An example has been done.



iii) Which of the above collocations seen particularly academic?

Task 2: What are collocations

- What is the definition of *collocation* according to the video? 1.
- 2. What example collocation (in English) was given for *rain*?

What is the equivalent in your language? _____

3. What does ACL stand for? _____

- 1 -

- 4. How many collocations are there in the ACL?
- 5. What percentage of written texts does it cover in the PICAE?

How about its coverage in general texts? ______




ERFOUNDATION.COM YouTube Channel: Academic Collocation List

Task 3: Types of collocation

Complete the following chart using information from the video. 6.

Collocations	>	
collocations	coll	ocations
verb + preposition (e.g. <i>look</i>) + preposition (e.g. <i>good</i>)	adj + n 1773 (%)	v + n (13%)
These are <i>not</i> in the ACL	adv + adj	adv + past
	124 (5%)	124 (5%)
	62 (3%)	v + adj 30 (1%)
	29 (1%)	adv + v 17 (1%)


- 7. What is one reason why *adj* + *n* are the most common type? _____
- Complete the following collocations from the video. 8.



Label the collocations above according to type (n + n etc.)9.

Task 4: Studying collocations

10. What ways were given for learning academic collocations?



© 2021 by Sheldon Smith All materials can be freely photocopied for personal or classroom use. EAFFounDATION.COM

EAFFOUNDATION.COM YouTube Channel: Academic Collocation List

Task 5: Using ACL to	pols
0	wo AWL words were shown using the <i>AWL Word Finder</i> . How many ACL n you remember for each?
• access	
• benefit	
Check your answer b	by accessing either of these pages:
AWL Finder:	https://www.eapfoundation.com/vocab/academic/finder/
ACL (by headword):	https://www.eapfoundation.com/vocab/academic/acl/

12. Are the following statements **True** or **False**?

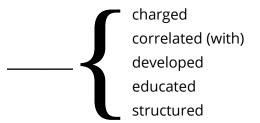
- The ACL highlighter sorts collocations by headword.
- The ACL highlighter sorts collocations by type.

Check your answer by accessing the following page: https://www.eapfoundation.com/vocab/academic/acl/highlighter/

- **13.** The following are the first three collocations (when sorted alphabetically by headword). Which of the individual words are contained in the AWL?
 - cognitive ability
 - abstract concept
 - sexual abuse

Check your answer by accessing the following page, and clicking on Show AWL words. https://www.eapfoundation.com/vocab/academic/acl/

14. Which adverb collocates with the following past participles?



Check your answer by accessing the following page. https://www.eapfoundation.com/vocab/academic/acl/

15. Choose a text and copy and paste it into the ACL highlighter. Does it have any academic collocations from the ACL? Note: If you do not have a suitable text, the following page can be used for this task. https://www.eapfoundation.com/vocab/academic/





Answers

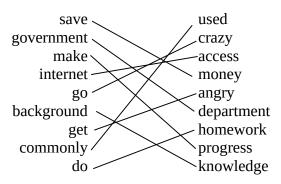
Task 1: Before watching

Answer the following questions *before* watching the video.

i) What is a *collocation*? Write a short definition. Use a dictionary if you need to. <u>Answers</u>

depend on dictionary used. Definition is given in the first question of Task 2.

ii) Match the words on the left with those on the right to form collocations. An example has been done.



iii) Which of the above collocations seen particularly academic?

- government department, internet access, background knowledge and commonly used_are all academic (and are in the ACL)
- save money, make progress, go crazy, get angry and do homework are less academic.

Task 2: What are collocations

16. What is the definition of *collocation* according to the video? **Two or more words**

that often occur together.

17. What example collocation (in English) was given for *rain*? <u>heavy rain</u>

What is the equivalent in your language? <u>[answers vary]</u>

- **18.** What does ACL stand for? <u>Academic Collocation List</u>
- **19.** How many collocations are there in the ACL? **2469**
- **20.** What percentage of written texts does it cover in the PICAE? **1.4%**

How about its coverage in general texts? **0.1%**



EAR FOUNDATION.COM YouTube Channel: Academic Collocation List

adv + v

17 (1%)

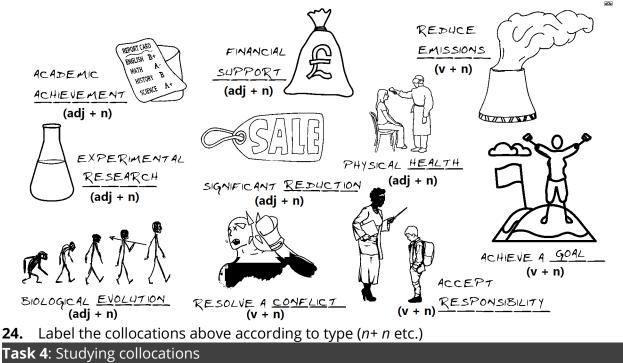
Task 3: Types of collocation **21.** Complete the following chart using information from the video. Collocations grammatical collocations lexical collocations verb + preposition (e.g. look <u>at/into</u>) adj + n v + n<u>adj</u> + preposition (e.g. *good* <u>at</u>) 1773 (<u>72</u>%) 310 (13%) These are not in the ACL adv + adj adv + past 124 (5%) 124 (5%) v + adj <u>n + n</u> 62 (3%) 30 (1%)

22. What is one reason why *adj* + *n* are the most common type? High use of nouns in

v + adv 29 (1%)

academic writing.

23. Complete the following collocations from the video.



- 25. What ways were given for learning academic collocations?
 - a) Study by type e.g. adj + n
 - b) Study collocation families
 - c) Use ACL highlighter
 - d) Combine with AWL highlighter
 - e) Learn common frames
 - f) Learn 10 a day



Task 5: Using ACL tools

- 26. The following two AWL words were shown using the AWL Word Finder. How many ACL collocations can you remember for each?
 - <u>assess (the) impact (of) (v+n), assessment process (n+n),</u> assess

accurate assessment (adj+n), make (an) assessment (v+n), risk assessment (n+n)

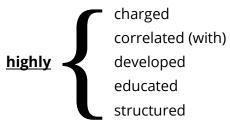
• **benefit** __beneficial effect (adj+n), provide (a) benefit (v+n),

economic benefits (adj+n), potential benefits (adj+n)

- 27. Are the following statements **True** or **False**?
 - The ACL highlighter sorts collocations by headword. False
 - The ACL highlighter sorts collocations by type. True
- **28.** The following are the first three collocations (when sorted alphabetically by headword). Which of the individual words are contained in the AWL?
 - cognitive ability
 - abstract concept
 - **sexual** abuse

[Answers are **abstract**, **concept**, **sexual**.]

29. Which adverb collocates with the following past participles?



30. <u>https://www.eapfoundation.com/vocab/academic/</u>

The following are the collocations from the ACL for the above webpage.

adjective + noun: academic disciplines, academic writing, broad definition, extensive research, great accuracy, main issue, major problem, subject area, useful tool, vast array adverb + adjective: none adverb + verb: none adverb + verb past: commonly used noun + noun: none verb + adjective: none verb + adverb: none verb + noun: none

- 6 -



Teacher's Notes

<u>Video name:</u>	The Academic Collocation List (ACL)
<u>Link to video:</u>	<u>https://www.youtube.com/watch?v=2r-eoymlUgw</u>
<u>Alternate link:</u>	<u>https://v.youku.com/v_show/id_XNDcxMjU4NDI5Ng==.html</u>
<u>Video length:</u>	11.10
Learning Outcomes:	(1) Understand what the Academic Collocation List is. [Task 2-3]
	(2) Be aware of some different collocations in the list. [Task 1, 3, 5]
	(3) Understand ways to study ACL collocations. [Task 4]

(4) Use online tools to study academic collocations. [Task 5]

Suggested sequence/timings (for teachers)

The following is a possible sequence for a 60' lesson.

1. Warm-up (10')

- a) Do Task 1: Before watching. This task can be done before giving the handout to students, e.g. copy text/questions to the board or PPT.
- b) Go through answers. For question i), it can be useful to go over a definition (this will reinforce the definition in the video), with some everyday examples students are likely to use, especially if these are different in L1, e.g. take a bus, turn on the TV. [Note: in Chinese, the equivalent phrases are sit bus and open TV.] Go through answers for question ii), and elicit ideas as to which are more academic.

2. Video comprehension (25')

a) Direct students to watch the first part of the video and take notes.

NOTE: Video should be played only to 5'55", not whole video.

- b) Give out the handout and have students (in pairs) complete Tasks 2-4 (**NOT** Task 5).
- c) If necessary, allow students to watch a second time to check answers.
- d) Go through answers with students. Note: Task 4 has only covered a)-d) at 5'55".

3. Using ACL tools (25')

- a) Watch the rest of the video.
- b) Students work together to complete Task 5 (also e)-f) of Task 4). The answers to Q11-14 are in the video, though students may not have all answers in their notes. It is intended for students to access relevant internet pages or online tools to check/find answers. For Q15, a text is suggested, but the teacher might like to have students choose their own text, or supply one used in class.
- c) Go through answers with students.

ALTERNATIVE APPROACHES

- Students could complete Task 5 without watching the video (part from 5'55" onwards). The video could be watched to check, or not watched at all.
- Students could complete Task 5 via video only (e.g. if no internet/computer access). •

4. Extension activities (if time)

- a) Allow students to choose another text, and paste into the ACL highlighter.
- b) Allow students to explore the AWL Word Finder with other words they have studied.
- c) Study some ACL collocations, either from the video, or others e.g. from recent texts.

